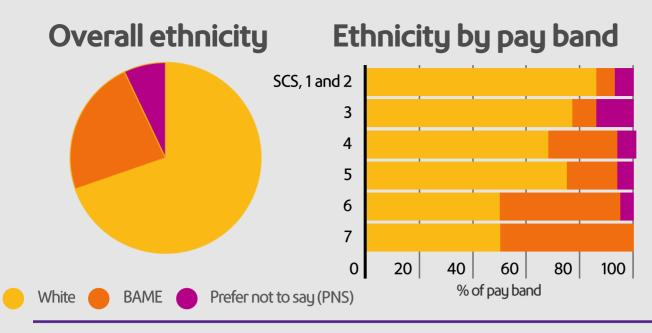


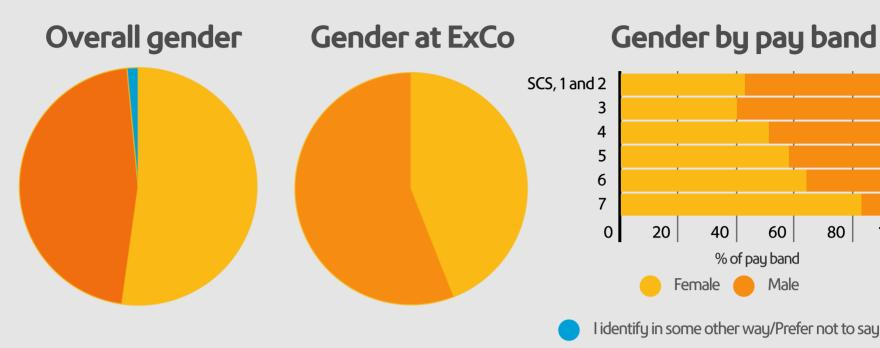
NS&I Equality and Diversity data 2019-20



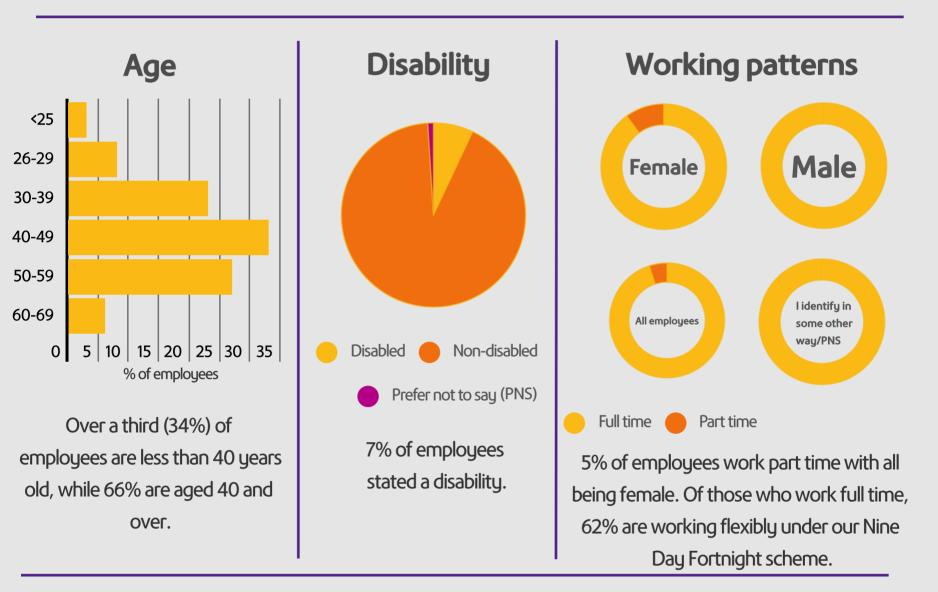
All data rounded to the nearest 1% Data correct as of 31 March 2020

69% of employees at NS&I are of White ethnicity, while 23% identify as Black, Asian, or a minority ethnicity. 7% have chosen not to state an ethnicity.

100



46% of employees across NS&I identify as male, while 44% of the Executive Committee are female. 83% of employees in Pay Band 7 are female, and 50% of employees in Pay Bands SCS, 1 and 2 are male. Gender distribution in Pay Bands 3, 4, and 5 is more equal, within the range of 40- 60% across both sides.



More employees prefered not to say for some aspects of diversity...



31% of employees told us that they are married or in a civil partnership.